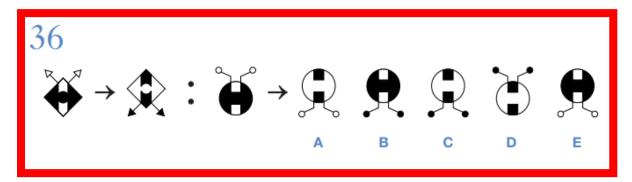
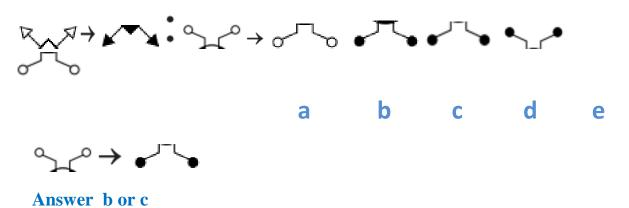
Answers to Week 12 non-Verbal Reasoning.

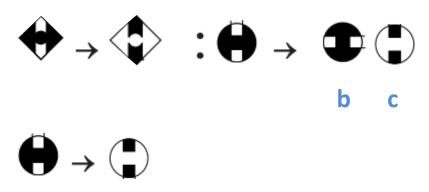


Take it one part at a time:

Step1



Step 2



Answer C

Step 3

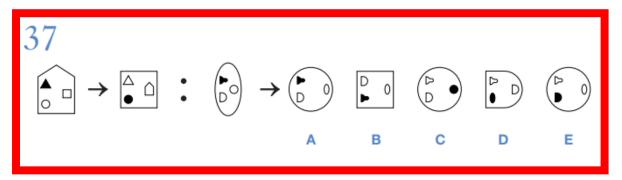
Now refer back to the red box and put them, together.



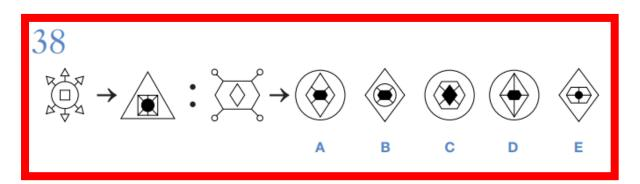
Answer c

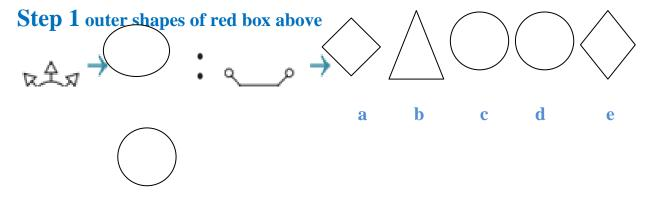
Q37

Clue: the outer shape swaps with an inner shape.



Answer e



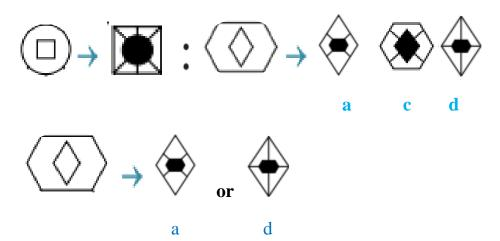




(small outer shape becomes big shape).

Answer a, c or d

$Step\ 2\ (inner\ shapes\ of\ red\ box\ above)$

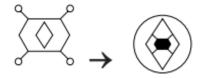


Step 3

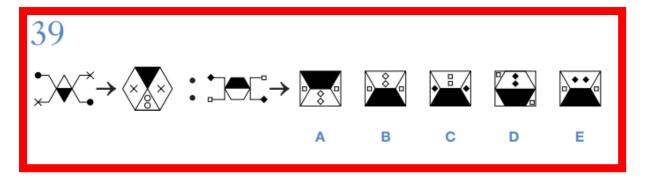
Refer back to the red box, put step 1 and step 2 together, both are a or d

Step 4

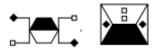
However, in the example pair, the inner lines of the second shape go diagonal, so it is a.



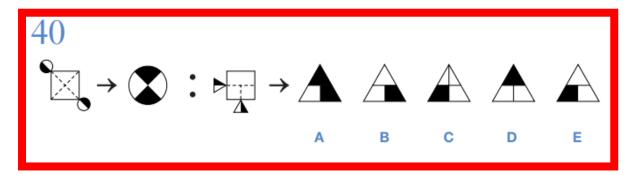
and we can see that it is a



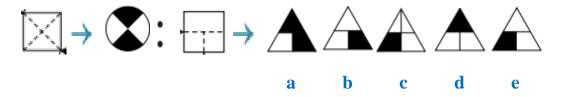
Tip: small outer shapes go inside the big shape. Note the change of colours.



39. Answer B

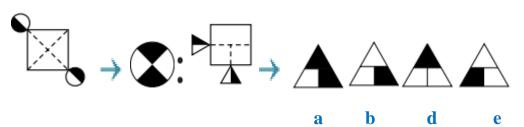


Step 1



eliminate c. Leaves answer a, b, d or e.

Step 2



The area to the right of white goes black. Answer e